## My Home Learning Journey Grid: Week beginning: 22nd February 2021







This weeks we will begin our intergalactic space mission. Make sure you have your space suit, helmet and boots on so you are ready to blast off into space. 5,4,3,2,1 BLAST OFF!

#### Task 1- The order of the planets (Slide 2)

Astronauts prepare to blast off in your rocket and explore the planets in the solar system.

The Planet Song for Kids - YouTube

### Task 2- Topic Activities (Slide 3-7)

Over the next two weeks you will become space experts! You are going to blast off into space and learn about each planet.

This week we will visit:

- Mercury
- Venus
- Earth
- Mars

### Task 3- Planet book (Slide 8-12)

This week you will begin to create your very own planet information booklet!



#### Task 4- Space Themed Snack (Slide 13)

Can you create your own space snack ready for your mission? Look at slide 13 for some ideas.

(Remember to add photographs on Tapestry.)

#### High Frequency Words

Can you sight read these words.
Once confident reading the words focus on writing the words

- away
- was
- for
- went
- are
- this

#### Task 5-Daily Maths Sessions

This week I would like you to complete Growing 6,7,8! Week 3
Watch the video and complete the activity.

Growing 6, 7, 8! - Week 3 | White Rose Maths

#### Reading-

PLEASE remember to read EVERYDAY on Bug Club. Also please focus on your SOUNDS and WORDS.

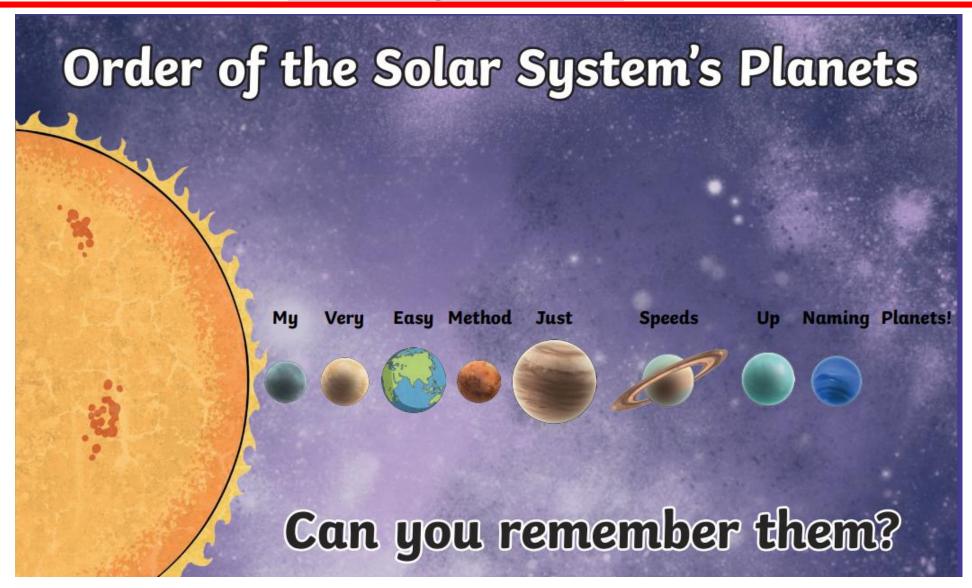
#### Keep in touch!

We miss you all in school. Please share photos and videos of you completing the tasks. X

## Task 1-Order of the planets

Astronauts prepare to blast off in your rocket and explore the first 4 planets in the solar system.

The Planet Song for Kids - YouTube



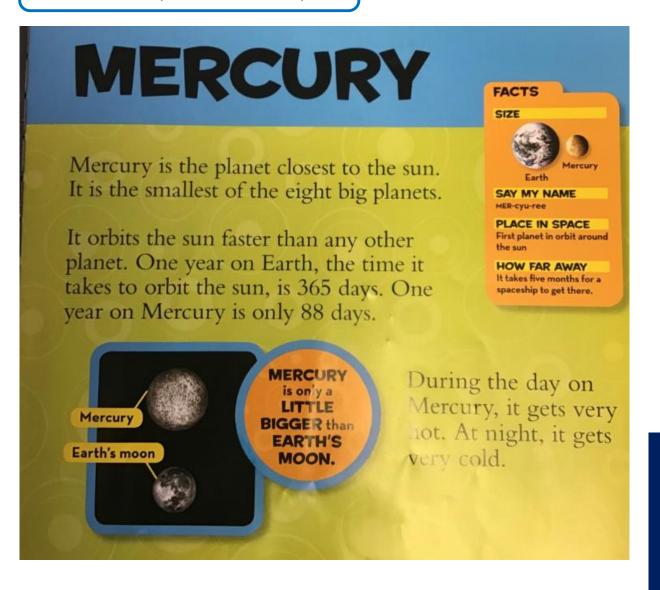


# Task 2-Topic Activities



	Learning
Monday	The first planet we are zooming off to explore is the planet that is closest planet to the sun. Can you guess what planet it is? It is MERCURY! Explore the information slides about Mercury and watch this video. What facts can you find out about Mercury?  Planet Song/Planet Mercury Song - YouTube
Tuesday	The second planet we are going to explore is the hottest planet in the Solar System. It is VENUS! Look at the information slides and find out 2 facts about Venus.  Planet Song/Planet Venus Song - YouTube Venus   Planet Song   Pinkfong Songs for Children - YouTube
Wednesday	We are moving onto the third planet from the sun today. It is the planet that we live on? Can you guess the name? Yes, it is planet EARTH!  What lives on planet Earth?  The Planet Earth Song   Planet Songs for Children   Earth Song for Kids   Silly School Songs - YouTube
Thursday	Today we are going to explore the "Red Planet." This planet has the same name as a chocolate bar. Do you know what it is? It is MARS!  Planet Song/Planet Mars Facts Song - YouTube
Friday	Can you look back at the facts that you have learnt and wrote about so far this week. Can you make a video telling us what you have learnt about each planet? You can upload the videos to Tapestry, I would love to see what you have learnt!

## Monday-Mercury







I am the smallest planet in the solar system.



I have lots of craters.




I am the closest planet to the sun.

## Tuesday-Venus

# VENUS

Venus is the hottest planet in our solar system. It has an atmosphere of thick clouds. The clouds hold in heat like a blanket, making Venus very hot.





The sun's light reflects off Venus's clouds. That makes Venus look very bright. Only the moon is brighter in Earth's night sky.

Can you find Venus in the sky? HINT: It looks like the brightest star in the sky. But it is a planet, not a star.







I am named after the Roman Goddess of love and beauty.



My atmosphere is hot and deadly.



I am the second planet from the sun.

## Wednesday-Earth





My atmosphere contains oxygen.



I have earthquakes and volcanoes.



Things are able to live in my atmosphere.

## Thursday-Mars

# MARS

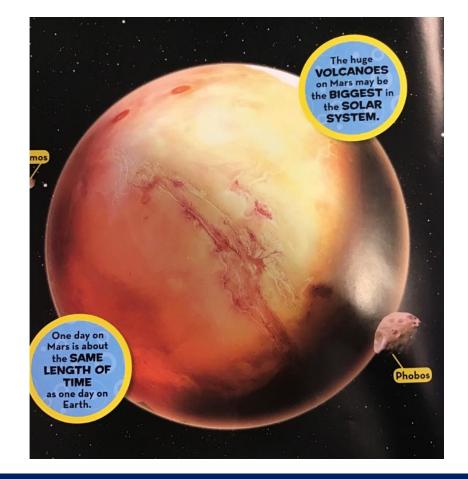
Mars is more like Earth than any other planet in the solar system.

Scientists think there may have been flowing rivers on Mars long ago. They are curious about where the river water is now. It may be frozen beneath the surface.



Mars looks
reddish because
there is a lot of
IRON in the ROCKS
on its surface.
IRON is a METAL
THAT RUSTS,
turning red.







I am smaller than my neighbour, Earth.



Robots from Earth have landed on me.



I am known as the red planet.

## Task 3-Literacy Activities

Remember to use your sound mat to find the letter you need and to help you form it correctly.

When you have finished your sentence use the writing checklist to check you have remembered your capital letters, finger spaces and full stops.

	This week we will begin to create our own planet information book. Each day you will have a writing task to complete for your book. Enjoy!
Monday	Look back at the songs and information on Mercury. What can you remember about Mercury? Do you have a favourite fact?  Write two facts about Mercury for the 1 <sup>st</sup> page of your information booklet. Can you use the word 'and' to join your two facts together? For example 'It is the closest planet to the sun and it is the smallest.'
Tuesday	Look back at the songs and information on Venus. What can you remember about Venus? Write two facts about Venus for the 2 <sup>nd</sup> page of your information booklet. Can you use the word 'and' to join your two facts together? For example 'Venus is the hottest planet and it is rocky.'
Wednesday	Look back at the songs and information on Earth. Write two facts about Earth for the 3rd page of your information booklet. Remember to use the word 'and' to join your two facts together.
Thursday	Look back at the songs and information on Mars. What can you remember about Mars? Write two facts about Mars for the 4 <sup>th</sup> page of your information booklet. Can you use the word 'and' to join your two facts together? For example 'Mars is the red planet and it has two moons.'
Friday	Today I would like you to practice writing your whole name. Remember to form your letters correctly.

# Monday



Every time we write		
I can use a	ABC	
capital		
letter.		
I can use		
finger	(m)	
spaces.		
I can use a		
full stop.		
,		
I can read	_	
my writing	00	
back.		

# Tuesday



Every time we write		
I can use a	ABC	
capital		
letter.		
I can use		
finger		
spaces.		
I can use a		
full stop.		
I can read		
my writing	00	
back.		

Wednesday



Every time we write		
I can use a	ABC	
capital		
letter.		
I can use		
finger	(100)	
spaces.		
I can use a		
full stop.		
I can read		
my writing	00	
back.		

# Thursday



Every time we write		
I can use a	ABC	
capital		
letter.		
I can use		
finger	(m)	
spaces.		
I can use a		
full stop.		
I can read		
my writing	00	
back.		

# Task 4-Space Snack Can you create your own space themed snack?















